GLOBAL PEACE INDEX

2017



MEASURING PEACE IN A COMPLEX WORLD



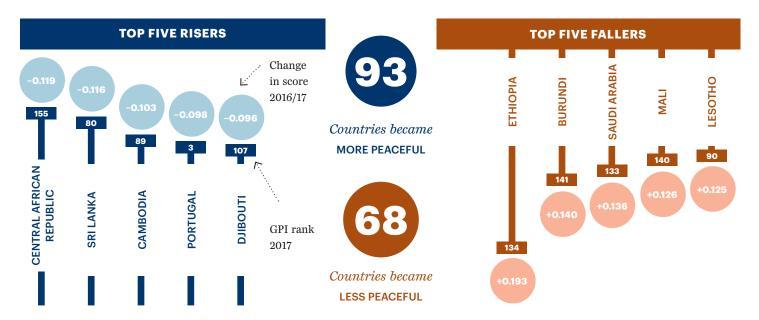


2017 GLOBAL PEACE INDEXMEASURING PEACE IN A COMPLEX WORLD

This is the eleventh edition of the Global Peace Index (GPI), which ranks 163 independent states and territories according to their level of peacefulness. Produced by the Institute for Economics and Peace (IEP), the GPI is the world's leading measure of global peacefulness. The GPI report presents the most comprehensive data-driven analysis to date on the trends in peace, its economic value, and how to develop peaceful societies.

2017 RESULTS

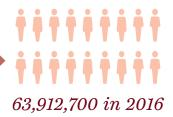
THE WORLD HAS BECOME SLIGHTLY MORE PEACEFUL compared to the prior year, with an average increase in peacefulness of 0.28 per cent. While 93 countries had improved levels of peacefulness, compared to 63 that deteriorated, the gap between the most and least peaceful countries has grown.



TRENDS IN THE LAST DECADE

THE LAST DECADE HAS SEEN A 2.14 PER CENT DECLINE IN GLOBAL PEACEFULNESS. Conflict in the Middle East and North Africa has been the main driver of this fall, leading to large increases in battle deaths, deaths from terrorism, and the number of refugees and IDPs in the world.

NUMBER OF REFUGEES, IDPS, AND OTHERS OF CONCERN TO UNHOR HAS doubled.



IMPROVEMENTS

72% of countries had a reduction in the

armed forces rate

of countries had a drop in the

homicide rate

67%

of countries reduced military expenditure as % of GDP

65%

T 247%

INCREASE IN DEATHS FROM TERRORISM SINCE 2008

ECONOMIC IMPACT OF VIOLENCE

THE GLOBAL ECONOMIC IMPACT OF VIOLENCE WAS \$14.3 TRILLION PPP in 2016,

equivalent to 12.6 per cent of global GDP.

COSTS 12.6%



OF WORLD GDP

= \$5.40

PER DAY, PER PERSON, GLOBALLY **¥** 1:16

EVERY \$1 INVESTED IN
PEACEBUILDING CAN LEAD
TO A \$16 DECLINE IN THE
COST OF ARMED CONFLICT.

In the countries identified as being most at risk of falling into conflict by IEP's risk tool, actual peacebuilding funding is far below the optimum level of peacebuilding funding.

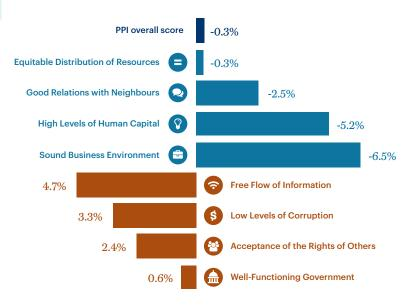
POSITIVE PEACE

Positive Peace is defined as the *attitudes*, *institutions* and *structures* that create and sustain peaceful societies.

PILLARS OF POSITIVE PEACE



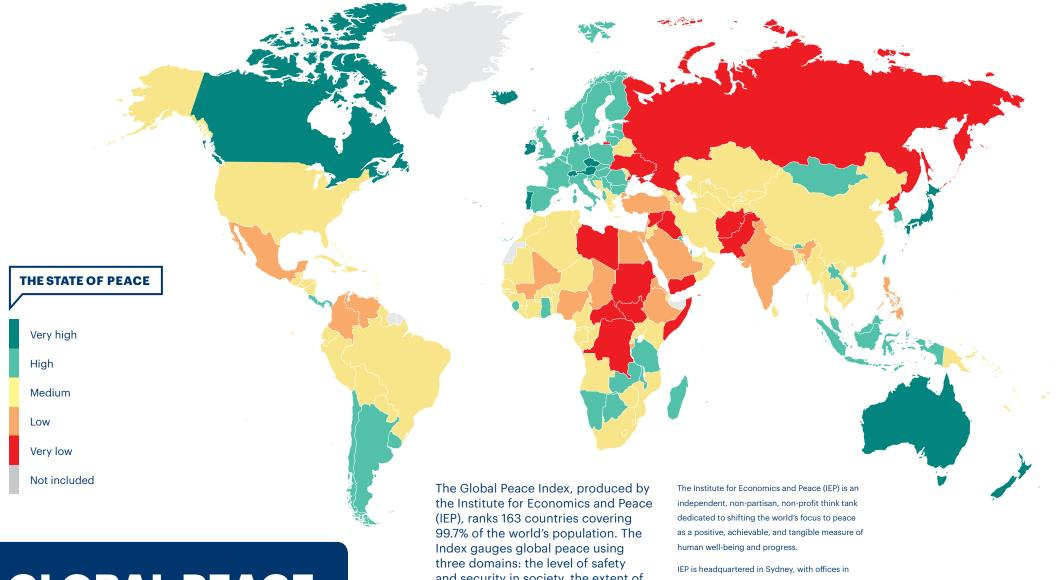
Europe has been the world's most peaceful region for a decade, but Positive Peace is deteriorating in several countries and in key Pillars. Falls in Positive Peace can lead to internal tension and political instability.



METHODOLOGY

The GPI measures the state of peace according to 23 qualitative and quantitive indicators. For the full methodology refer to the GPI 2017 report available at **visionofhumanity.org**





GLOBAL PEACE INDEX 2017

A SNAPSHOT OF THE GLOBAL STATE OF PEACE

and security in society, the extent of domestic or international conflict, and the degree of militarisation. It ranks countries according to 23 qualitative and quantitative indicators of peace.

New York, The Hague, Mexico City, Brussels and Harare. It works with a wide range of partners internationally and collaborates with intergovernmental organisations on measuring and communicating the economic value of peace.



GlobalPeaceIndex



economicsandpeace.org visionofhumanity.org

Join our conversation on social media using: #GPI2017

